



Leeds Planning Ahead Report (End of Life)

**NHS Leeds CCG** 

2021/22 Report (Q2) - CCG Level

Data Source :SystmOne and EMISData Provided by :Health Care Hub (Leeds), Leeds Community Healthcare, St Gemma's Hospice, Sue Ryder<br/>Wheatfields Hospice and Data Quality Team (NHS Leeds CCG)Report Complied by :Business Intelligence Team, NHS Leeds CCG

	Page
Summary	3
Part 1 - GP Practice EPaCCS Data	
C1.1a Patients who died and were included on EPaCCS - NHS Leeds CCG, breakdown by PCN (Part 1 of 2)	4
C1.1b Patients who died and were included on EPaCCS - NHS Leeds CCG, breakdown by PCN (Part 2 of 2)	5
C1.2a Percentage of Patients on EPaCCS who have achieved Preferred Place of Death - NHS Leeds CCG, breakdown by PCN (Part 1 of 2)	6
C1.2b Percentage of Patients on EPaCCS who have achieved Preferred Place of Death - NHS Leeds CCG, breakdown by PCN (Part 2 of 2)	7
Part 2 - Leeds CCGs EPaCCS Data	
C2.1 Total patient deaths in and out of hospital and total deaths by CCG	8
C2.2 Patients who died and were included on EPaCCS	8
C2.3 Preferred place of death recorded by CCG	9
C2.4 Actual place of death recorded by CCG	9
C2.5 Preferred Place of Death Achieved (First Choice) by Leeds CCG EPaCCS patients	10
C2.6 Duration of time (in weeks) the patients were on EPaCCS (Leeds City wide)	11
C2.7 Deceased EPaCCS patients who have ReSPECT (Recommended Summary Plan for Emergency Care and Treatment) Code recorded on	12

the system. C2.8 Percentage of patients with 3 or more Unplanned Admissions (Non-Elective Inpatient) in the last 90 days of their life. 12

12

#### EPaCCS Outcome Report

The Electronic Palliative Care Coordination System (EPaCCS) is an electronic record that supports advance care planning conversations and improves the coordination of care for people approaching the end of life.

It provides a summary of key recommendations, preferences and information essential to the high quality care for patients with palliative care needs and those choosing to plan ahead, irrespective of prognosis. Local and national data shows that when patients are given the opportunity to discuss and share their preferences they are more likely to achieve their end of life care goals.

This is a 2021-22 (Q2) Leeds EPaCCS report, combining SystmOne and EMIS data for patients registered from all the practices across Leeds.

To ensure a comprehensive view of advance care planning it collates EPaCCS data entered by all relevant care providers: Leeds Community Healthcare community services, hospice services, community palliative care teams in addition to primary care.

These EPaCCS reports have been produced to enable you to reflect on end of life care in your practice.

#### Key findings of the 2021/22 Report (Q2) report are:

• 44% (in Q2) of adults who died in Leeds had an EPaCCS record compared to 48% in previous year.

(EPaCCS Deaths / All Deaths) 2021/22: Q1 (679/1415) , Q2 (720/1627) (EPaCCS Deaths / All Deaths) 2020/21: Q1 (1074/2072), Q2 (675/1308) , Q3 (850/1917) and Q4 (802/1811)

- **79%** achieved their preferred place of death in current reporting period compared to 80% for the previous year; with 66% dying outside of hospital compared to 71% in the previous year.
- The proportion of patients whose EPaCCS record was started more than 3 month before they died is at 53% in current reporting period compared to 54% the previous year.
- The proportion of patients without an actual place of death recorded has slightly increased to 19% from 13% last year.
- Percentage of patients who died and had a RESPECT Code recorded on the system:
  - 2021/22: Q1 (48%), Q2 (59%) 2020/21: Q1 (10%), Q2 (19%), Q3 (17%) and Q4 (31%)
- Deaths at home has significantly increased in the current reporting period

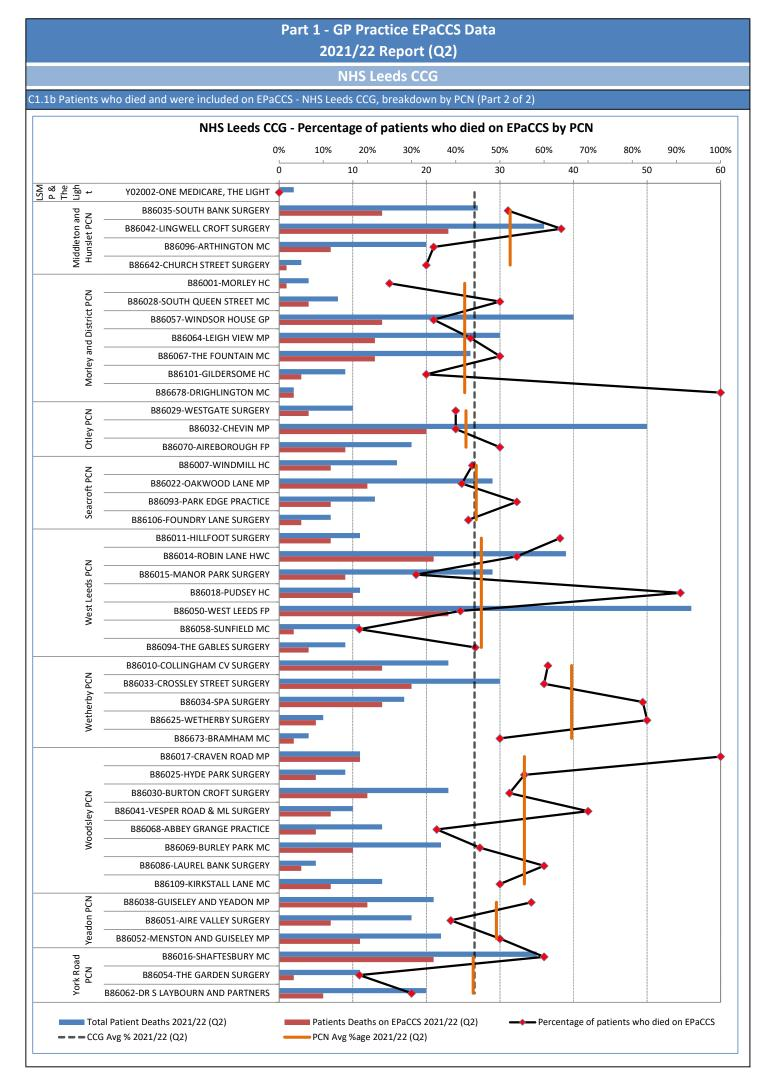
2021/22: Q1 258 deaths (38%), Q2 250 deaths (35%)

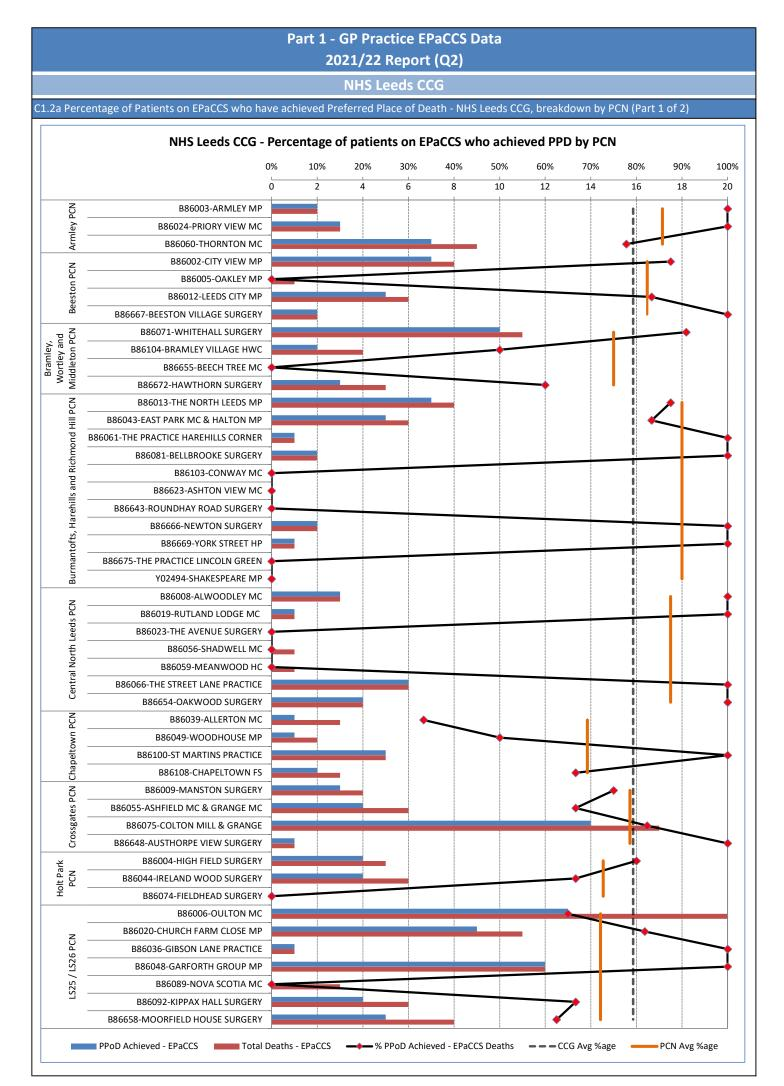
2020/21: Q1 306 deaths (28%), Q2 233 deaths (35%), Q3 281 deaths (33%) and Q4 274 (34%)

This report covers a period of unprecedented demand across the health and social care environment: particularly given the impact of **COVID-19** on the system. It is a considerable achievement the proportion of patients being supported in their preferred place has been maintained along with the overall proportion of people with an EPaCCS record. This marks a sustained improvement on 2016-2017 when 33% of adults who died had an EPaCCS record.

The findings show that that a greater proportion of people are being given opportunities to discuss, document and share their care preferences at an earlier stage and demonstrate improved data quality.

		Part :		GP Pra 21/22					Data						
				NHS L											
1 1a Pat	tients who died and were included on EPaC	CS - NH				_			N (Par	+ 1 of 2)	_	_			
1.10 Fat		C3 - MH			, มายส						_				
				Q1		Ļ	C	22		Q3			Q4		Total
a.Numbe	er of All patient deaths?			1415			16	527							3042
b. Numb	er of patients deaths on EPaCCS?			679		Γ	7	20							1399
c. % of p	atient deaths on EPaCCS?			48%		Γ	44	4%	ΞĒ						46%
		- De.	L	•••••		L		ام م ما	[		· h				
	NHS Leeds CCC										b Dy I				
	0%	10%		20%	30	)% ⊥		.0%	50%			70%	80%	90%	
	0		1	.0			20		30		40		50	)	60
N N	B86003-ARMLEY MP						•								
Armley PCN	B86024-PRIORY VIEW MC									>	•				
	B86060-THORNTON MC B86002-CITY VIEW MP							-							
Beeston PCN	B86005-OAKLEY MP					_	<b>\</b>								
estor	B86012-LEEDS CITY MP			-<							_				
	B86667-BEESTON VILLAGE SURGERY					-	→	ĺ							
Bramley, Wortley and Middleton PCN	B86071-WHITEHALL SURGERY			!				_	┢╍┿						
brarniey, Wortley and 1iddleton PCI	B86104-BRAMLEY VILLAGE HWC B86655-BEECH TREE MC		-					i							
br Wor Aidd	B86672-HAWTHORN SURGERY														
E E	B86013-THE NORTH LEEDS MP							, ei	_	*					
4 puo	B86043-EAST PARK MC & HALTON MP							-							
chmo	B86061-THE PRACTICE HAREHILLS CORNER												•		
d Ric	B86081-BELLBROOKE SURGERY			•	~										
ls an N	B86103-CONWAY MC						2	li							
rehills PCN	B86623-ASHTON VIEW MC														
, Ha	B86666-NEWTON SURGERY						_								
rmantofts, Harehills and Richmond PCN	B86669-YORK STREET HP														
man	B86675-THE PRACTICE LINCOLN GREEN							İ							
Bur	Y02494-SHAKESPEARE MP 🔶							ļ							
CN	B86008-ALWOODLEY MC		<b>-</b>					i							
Central North Leeds PCN	B86019-RUTLAND LODGE MC				-P		≥♦								
h Le	B86023-THE AVENUE SURGERY														
Nort	B86059-MEANWOOD HC	_						ĺ							
itral	B86066-THE STREET LANE PRACTICE							<u> </u>	•						
Cer	B86654-OAKWOOD SURGERY														
цŅ	B86039-ALLERTON MC			•		_									
Chapeltown PCN	B86049-WOODHOUSE MP							-+	◆						
Chap P	B86100-ST MARTINS PRACTICE							İ		>					
	B86108-CHAPELTOWN FS B86009-MANSTON SURGERY				<b></b>			ļ							
es PC	B86055-ASHFIELD MC & GRANGE MC							-i	-						
Crossgates PCN	B86075-COLTON MILL & GRANGE							_							
Cros	B86648-AUSTHORPE VIEW SURGERY			<b></b>											
ark I	B86004-HIGH FIELD SURGERY														
Holt Park PCN	B86044-IRELAND WOOD SURGERY								•						
Í	B86074-FIELDHEAD SURGERY					-									
_	B86006-OULTON MC B86020-CHURCH FARM CLOSE MP							-		•					
PCN	B86020-CHORCH FARM CLOSE MP B86036-GIBSON LANE PRACTICE					-		• I							
LS25 / LS26 PCN	B86048-GARFORTH GROUP MP							<b>-</b>		•					
1/ 5	B86089-NOVA SCOTIA MC							į	$\langle$						
LS2	B86092-KIPPAX HALL SURGERY							i		>•					
	B86658-MOORFIELD HOUSE SURGERY						•	-							
	Total Patient Deaths 2021/22 (Q2) - CCG Avg % 2021/22 (Q2)			ts Deaths vg %age 2				L/22 (C	22)	<b>—•</b> Pe	ercenta	nge of p	oatients who	o died on	EPaCCS

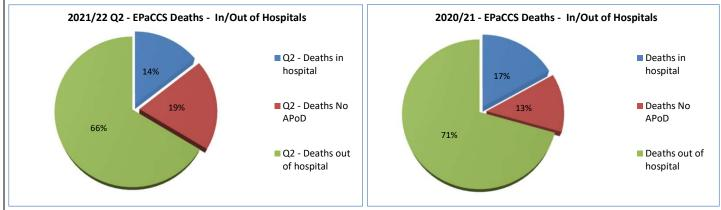




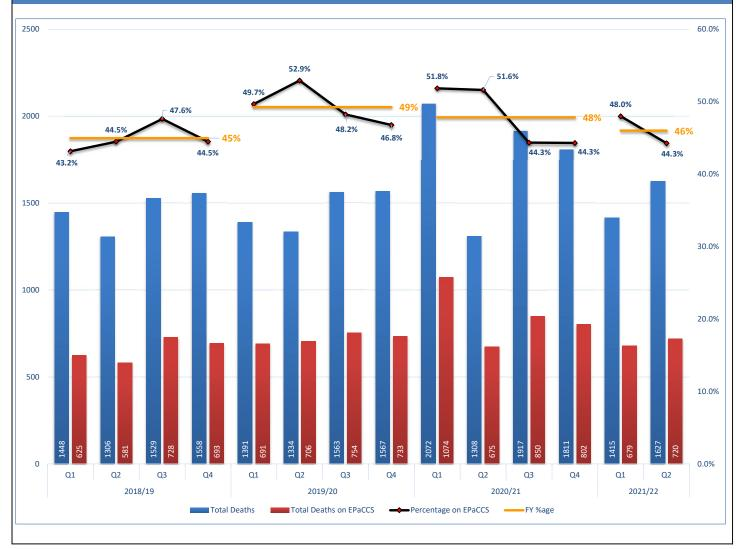
#### Part 1 - GP Practice EPaCCS Data 2021/22 Report (Q2) **NHS Leeds CCG** C1.2b Percentage of Patients on EPaCCS who have achieved Preferred Place of Death - NHS Leeds CCG, breakdown by PCN (Part 2 of 2) NHS Leeds CCG - Percentage of patients on EPaCCS who achieved PPD by PCN 100% 0% 10% 20% 30% 40% 50% 60% 70% 80% 90% 2 0 4 6 8 10 12 14 16 18 20 LSM P & The Ligh t Y02002-ONE MEDICARE, THE LIGHT **B86035-SOUTH BANK SURGERY** Middleton and Hunslet PCN B86042-LINGWELL CROFT SURGERY B86096-ARTHINGTON MC **B86642-CHURCH STREET SURGERY** B86001-MORLEY HC and District PCN **B86028-SOUTH QUEEN STREET MC** B86057-WINDSOR HOUSE GP **B86064-LEIGH VIEW MP B86067-THE FOUNTAIN MC** Morley **B86101-GILDERSOME HC B86678-DRIGHLINGTON MC B86029-WESTGATE SURGERY** PCN B86032-CHEVIN MP Otley **B86070-AIREBOROUGH FP** B86007-WINDMILL HC PCN B86022-OAKWOOD LANE MP Seacroft **B86093-PARK EDGE PRACTICE B86106-FOUNDRY LANE SURGERY B86011-HILLFOOT SURGERY B86014-ROBIN LANE HWC** West Leeds PCN **B86015-MANOR PARK SURGERY** B86018-PUDSEY HC B86050-WEST LEEDS FP B86058-SUNFIELD MC **B86094-THE GABLES SURGERY** B86010-COLLINGHAM CV SURGERY Wetherby PCN **B86033-CROSSLEY STREET SURGERY B86034-SPA SURGERY B86625-WETHERBY SURGERY** B86673-BRAMHAM MC B86017-CRAVEN ROAD MP B86025-HYDE PARK SURGERY **B86030-BURTON CROFT SURGERY Noodsley PCN** B86041-VESPER ROAD & ML SURGERY **B86068-ABBEY GRANGE PRACTICE B86069-BURLEY PARK MC B86086-LAUREL BANK SURGERY B86109-KIRKSTALL LANE MC** PCN **B86038-GUISELEY AND YEADON MP** Yeadon **B86051-AIRE VALLEY SURGERY** B86052-MENSTON AND GUISELEY MP **B86016-SHAFTESBURY MC** ork Road PCN **B86054-THE GARDEN SURGERY B86062-DR S LAYBOURN AND PARTNERS** PPoD Achieved - EPaCCS Total Deaths - EPaCCS — PoD Achieved - EPaCCS Deaths ---CCG Avg %age PCN Avg %age

C2.1 Total patient deaths in and out of hospital and total deaths by CCG										
	Q1 EPaCCS			)2 ICCS	Q3 EPaCCS		Q4 EPaCCS		Total EPaCCS	
1. Total deaths in hospital?	101	15%	103	14%					204	15%
2. Total deaths out of hospital?	481	71%	477	66%					958	68%
3. Total number of deaths with No APoD	97	14%	140	19%					237	17%
	All	EPaCCS	All	EPaCCS	All	EPaCCS	All	EPaCCS	All	EPaCCS
4. Total number of deaths in Leeds CCG	1415	679	1627	720					3042	1399

Percentage deaths in hospital / out of hospital for 2021/22 Report (Q2) compared with previous year.

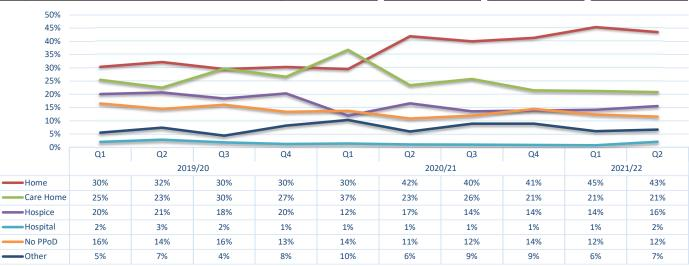


### C2.2 Patients who died and were included on EPaCCS



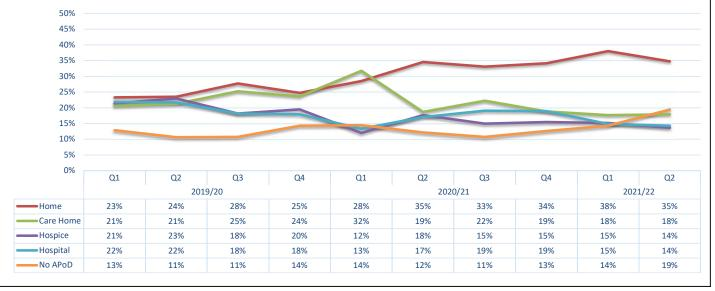
C2.3 Preferred place of death recorded by CCG

		NHS Leeds CCG								
	Preferred Place of Death	Q1	Q2	Q3	Q4					
1	Care Home	144	150							
2	Home	308	313							
3	Hospice	96	112							
4	Hospital	5	15							
5	No PPoD (preferred place of death)	84	83							
6	Undecided/Declined	42	47							
	Total	679	720							



### C2.4 Actual place of death recorded by CCG

		NHS Leeds CCG							
	Actual Place of Death	Q1	Q2	Q3	Q4				
1	Care Home	120	129						
2	Home	258	250						
3	Hospice	103	98						
4	Hospital	101	103						
5	No APoD (actual place of death)	97	140						
6	Other	0	0						
	Total	679	720						

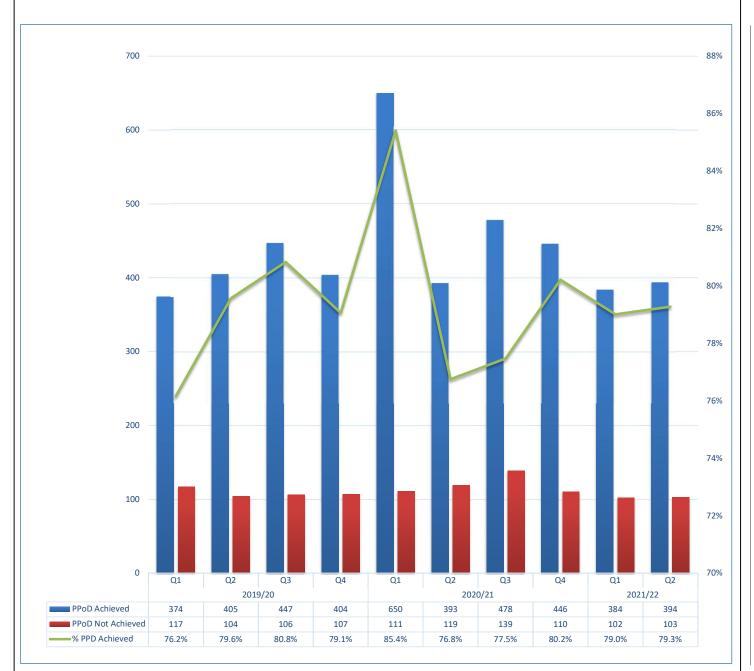


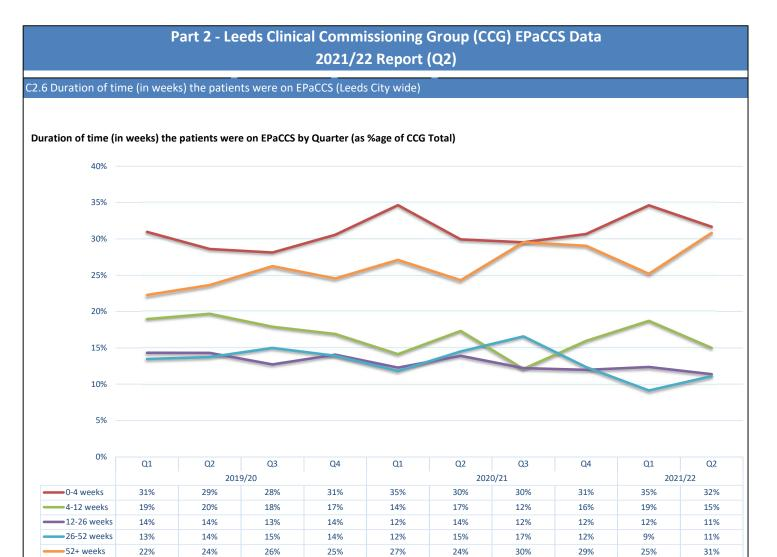
### C2.5 Preferred Place of Death Achieved (First Choice) by Leeds CCG EPaCCS patients

CCG	Qtr	PPoD Achieved	PPoD Not Achieved	% PPD Achieved
	Q1	384	102	79%
	Q2	394	103	79%
NHS Leeds CCG	Q3			
	Q4			
	Total	778	205	79%

NOTE: Only patients with both PPoD and APoD recorded are included in this analysis

### Preferred Place of Death (First Choice) Achieved by Leeds CCG EPaCCS patients





Duration of time (in weeks) the patients were on EPaCCS by CCG (as %age of CCG Total)



	2021/22	Report								
C2.7 Deceased EPaCCS patients who have ReSPECT (Rec system.	commended Si	ummary Pla	an for Eme	ergency Ca	re and Treatme	nt) Code recorded on th				
		NHS Leeds CCG								
Patients with ReSPECT Code		21		Ω2	Q3	Q4				
ReSPECT Code recorded	323	48%	424	59%						
ReSPECT Code not recorded	356	52%	296	41%						
Total		579	7	20	· · · · · ·					
70%						59%				
60%					48%	33%				
50%										
40% 30% 19%			31%							
20% 10%	17%									
10%										
0% Q1 Q2	Q3		Q4		Q1	Q2				
2020/21		CT Code record	hak		20	021/22				
C2.8 Percentage of patients with 3 or more Unplanned	Admissions (N	Ion-Elective	Innation	) in the lac	+ 90 days of the	oir lifo				
Loode Citoratide		Q1		Q2	Q3	Q4				
Leeds Citywide		5%		1%						
PCN										
		3%	6	5%						
Armley PCN Beeston PCN		5 <i>%</i> 7%		)%						
		7 % 4%		1%						
Bramley, Wortley and Middleton PCN Burmantofts, Harehills and Richmond Hill PCN		14%		+ <i>7</i> 0 3%						
Central North Leeds PCN		3%		)% )%						
Chapeltown PCN		)% )%		7%						
Crossgates PCN		4%		3%						
Holt Park PCN		5%		3%						
LS25 / LS26 PCN		.0%		1%						
LSMP & The Light		0%	0%							
Middleton and Hunslet PCN		5%	2%							
Morley and District PCN		0%		5%						
Otley PCN		0%		9%						
Seacroft PCN		5%		3%						
West Leeds PCN		3%		1%						
Wetherby PCN		0%		5%						
Woodsley PCN		2%		7%						
Yeadon PCN		.5%		0%						
York Road PCN		0%		)%						